# Fantastic Cuts














## **In-Salon Advertising**

Inspire your guests as soon as they walk in. Our beautiful T-Stands and Window Clings clearly communicate the Haircut Sale and liven up your salon.









T-Stand Poster 14" x 22" (double-sided)

> Side One Fantastic Cuts Men's Edition (stickers included)

**Side Two**Fantastic Cuts
Women's Edition
(stickers included)

Window Cling 23.375" x 35.25" (double-sided)

Window clings do not require an adhesive or hanging hardware to adhere to windows. They may be installed on the inside or outside surface of your windows. For salons with darker window tinting, outside application is recommended.

Offer stickers enclosed

### How to install:

- For proper adhesion the surface must be clean and dry.
- Place the window cling on a clean flat surface with liner side up (the liner has an off-white milky appearance). Please be sure to peel off the liner.
- Using a spray bottle, spray the window with water and apply the cling to the window surface.
- The water will help you slide the cling across the surface for positioning.
- To remove air bubbles, spray additional water onto cling, and roll the
  water out, working from the center of the decal to the edges using the enclosed squeegee. When removing air bubbles, use the liner on
  the printed surface to prevent scratching.

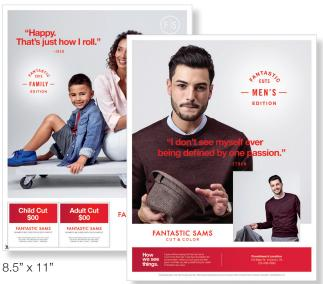
#### Fantastic Sams

©2018 Fantastic Sams Franchise Corporation.

### **Direct Mail**

Targeted direct mail is popular because it works. Highlight men's, women's, family or back-to-school cuts this summer with these five new designs. Better yet, use them all!







Two Sided









11.75" x 6.5"

### Ramp Up Guide: Summer 2018

©2018 Fantastic Sams Franchise Corporation.

Two Sided

## **Localized Campaign Materials**

What's better than great campaign marketing materials? Customizable ones. The NAF Marketing Hub gives you access to pro-level marketing assets in the form of editable PDFs, so you can make them fit your salon's location and pricing. Download away!











Two Back-to-School Designs

> 5 New Email Designs

Emails 5 designs, 5 sizes

How do you get people to read an email? Make it personal, and make it beautiful. Download and then edit this summer's five unique email templates and customize them to your salon's specials. Then grab their attention; put the special in the subject line!









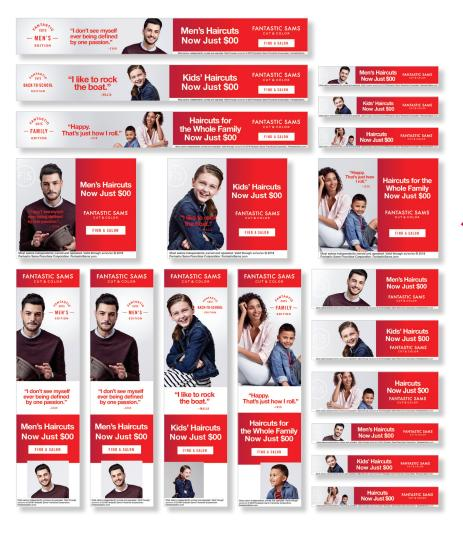


Social Media 4 designs, 1 size

We heard you: Facebook is where you want to be. Each of these four standard-size Facebook ads comes with suggested copy that was designed with our Real.Fantastic 2018 campaign in mind.

#### Fantastic Sams

©2018 Fantastic Sams Franchise Corporation.



18 designs 6 sizes

### **Digital Display Ads**

18 designs, 6 sizes

Paid digital media ads are a great way to reach many customers all at once. Just contact a media buying vendor and tell them you have three ad designs in six sizes ready to go!



### TV Monitor

1 design, 1920 x 1080 px

Add the new Fantastic Cuts slide to your in-salon digital signage to make your salon experience even more engaging.

### Ramp Up Guide: Summer 2018

©2018 Fantastic Sams Franchise Corporation.

This document is copyrighted and is not to be reproduced, displayed or posted in any form or fashion without the permission of the Legal Department of Fantastic Sams Franchise Corporation ("FSFC"). As a franchise operating under the Fantastic Sams Franchise System"), you are being provided with this document for your sole use under the terms of your franchise/license agreement (the "Salon Agreement"). This document contains confidential information, proprietary information and trade secrets of FSFC. Unauthorized disclosure of this document, or any information in this document, is a violation of your fantastic sams franchise for the Salon Agreement and will subject you to liability for violation of () the Salon Agreement in th

## 2018 Fantastic Sams National Marketing Plan

			July				Aug	ust			Sente	ember			(	Octobe	er		Nov.
	2	9	16	23	30	6	13	20	27	3	10	17	26	1	8	15	22	19	5
	27	28	29	30	31	32	33	34	35	36	37	38	39	40	41	42	43	44	45
2018	Independence Day (4)									Labor Day (3)					Columbus Day (8)		National Color Day (22)		Veterans Day (11)
Seasonal Focus Period		LIT	ER S	ALE				FAN	TAS	ric c	UTS	PROI	моті	ON - E	BLOC	K #3			
MARKETING																			
Primary Message: Featured NAF Kit Promotions				F	antas	tic Cut	ts							Option Fanta Cuts E	stic		Co	lor Ev	ent
Secondary Regional Promotional Options																			
FS Retail: Interior FS Focus 20% Off Salon Cost		Liter Sale + Blowdry Primer, Keratin Thermal Protection Smoothing Mousse, Smoothing Gel, Smoothing Keratin Treatment, Finishing Spray, Shaping Spray  Blowdry Primer, Keratin Thermal Protection Spray, Root Boost Thick n Full (National recommendation is 20% off)																	
Social Media	Independence Day				Lite	stic Cut / r Sale Messa			Gener	al BT	S Mes	sagin	9				National Color Day - October 22nd (General Messaging)	(Ge	Event neral aging)

### Fantastic Sams

### **Fantastic Cuts Promotions**

Promotion	Recommended Sale Price	Discount Codes
<b>July/August</b> Liter Sale	National recommendation is 20% off.	2018LITERSALE
Fantastic Cuts Promotion	Consult with your regional office for recommended pricing.	For Adults AHCAUG18, AHCSEP18, AHCOCT18 For Kids KHCAUG18, KHCSEP18, KHCOCT18
September/October Blowdry Primer Keratin Thermal Protection Spray Root Boost Thick n Full	National recommendation is 20% off.	2018SO20OFF

### Important Dates and Offers

### July 1-31: Liter Sale

(National recommendation is 20% off.)

### August 1-October 31: Haircut Sale

(Consult with your regional office for recommended pricing.)

### **September 1-October 31: Product Discount Promotion**

Blowdry Primer, Keratin Thermal Protection Spray, Root Boost Thick n Full (National recommendation is 20% off.)

### Ramp Up Guide: Summer 2018

## Summer 2018 Ramp-Up Guide Overview

### **July-October Promotions Checklist**

✓	Date	Item
	4 Weeks Prior	Receive Fantastic Cuts promotion kit.
	Reminder	Take down previous Color Sale promotional materials.
	Reminder	Order Palm Cards in preparation for promotion.
	3-4 Weeks Prior	Comfirm promotions (and contests) with owner; set salon goals for promotion.
	3-4 Weeks Prior	Review goals, contests, materials and scripts with team. Set salon and stylist goals.
	3-4 Weeks Prior	Check inventory of FS retail promotion products and get order ready for first week of September for Product promotion.
	2 Weeks Prior	Hand out Fantastic Cuts Palm Cards (not included in kit; template available on the NAF Hub at www.FSMarketingHub.com).
	1-2 Weeks Prior	Enter Fantastic Cuts promotion and FS product discount codes into POS system.
	1-2 Weeks Prior	Fantastic Cuts promotion: feature promoted service stickers with the price point offer. Put up all Haircut Sale materials in salon: one Window Cling and one T-Stand Poster.
	Always	Retail Walk: Walk every guest to the product display and showcase the FS retail product promotions. Monitor product inventory for promotion.

